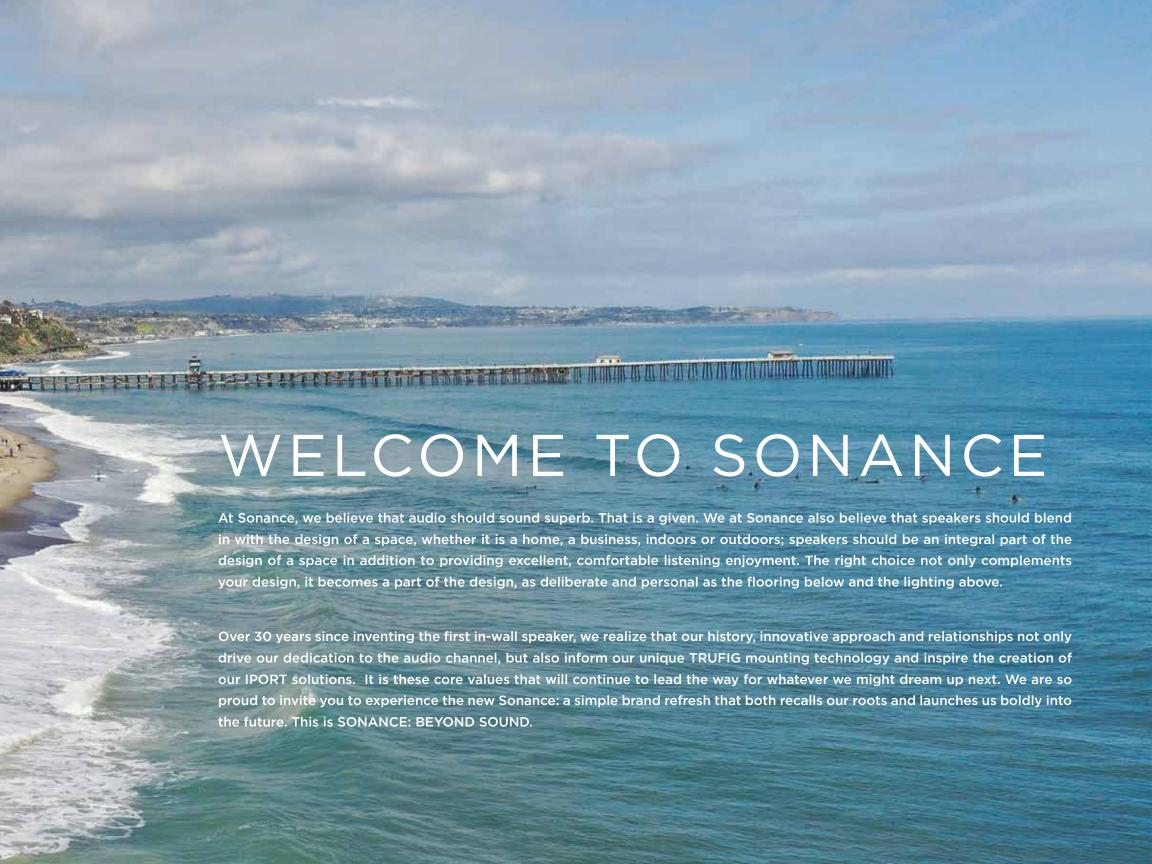
SONANCE

SPECIFICATION GUIDE





SONANCE

BEYOND SOUND

DESIGNED TO DISAPPEAR

Technology should disappear into architecture...this simple philosophy continues to inspire everything we do. Our hidden audio solutions deliver an even, balanced sound experience that is nothing short of magical, blending into any style, installation, or budget.

AUTHENTIC PARTNERSHIP

Every day at our home base in San Clemente, CA, you will find passionate, immensely knowledgeable people forging some of the strongest relationships in our industry. From our customer-centric culture to our not-to-be-missed Studio Seminars, we aim to define what authentic partnership looks like. Connecting our strategy and products to your company, we help unlock the most value possible for your business. OUR TEAM IS YOUR TEAM.

A HERITAGE OF INNOVATION

The history of our independently-owned company is rooted in a deep knowledge of our customers and construction. From award-winning audio solutions to our unique TRUFIG mounting technology to our IPORT solutions that hold, charge, and protect tablets, customers rely on our culture of creativity to continue to push the boundaries of technology and design.

TABLE OF CONTENTS

6-8	WE BELIEVE
9-26	DISTRIBUTED AUDIO
15-16	Invisible Series
17-18	Architectural Series
19-22	Visual Performance
23-26	Amplifiers
27-40	SURROUND SOUND
31-34	Reference
35-38	Subwoofers
39-40	Soundbar
41-60	OUTDOOR AUDIO
45-48	Sonance Landscape Series
49-54	Sonance Garden Series
55-56	Sonance Patio Series
57-58	VP Extreme
59-60	Mariners and Rocks
61-68	COMMERCIAL SOLUTIONS
65-66	Omni
67-68	Professional Series
69-74	IPORT
75-78	TRUFIG
79-80	DESIGN SERVICES

INDEX


81-83

WE BELIEVE

WE BELIEVE SPEAKERS SHOULD BLEND IN WITH THE DESIGN OF YOUR SPACE...


Audio is very much an integral part of the overall design of a space. When consideration is taken during the conceptual phase, the audio design can be a purposeful and elegant addition to a room while providing stunning audio to enhance the activities of everyday life. By paying attention to the architectural elements in a room, we often take cues from the size, shape, and trim of the lighting fixtures in the ceiling when considering a great speaker layout. The expansive Sonance finish options help to prompt the question, "How Do You Want Your Sound to Look?".


Lights in a ceiling are often selected to achieve suitable illumination for even coverage and to visually complement the design of the space. In order to achieve a harmony between lights and speakers, it makes sense for them to have a similar appearance. You can suit every aesthetic by selecting speakers that are the same shape, size, and installation profile as the lighting.




...AND BE COMFORTABLE TO LISTEN TO.

Music is a simple yet powerful element that enhances our day-to-day activities. We believe that audio should provide a comfortable listening environment by delivering fidelity, output and proper coverage. Just as a great lighting plan provides even, balanced coverage of light, a great speaker layout should provide even, balanced coverage of sound. The result is an enveloping sound experience that allows for comfortable conversation anywhere in the room.



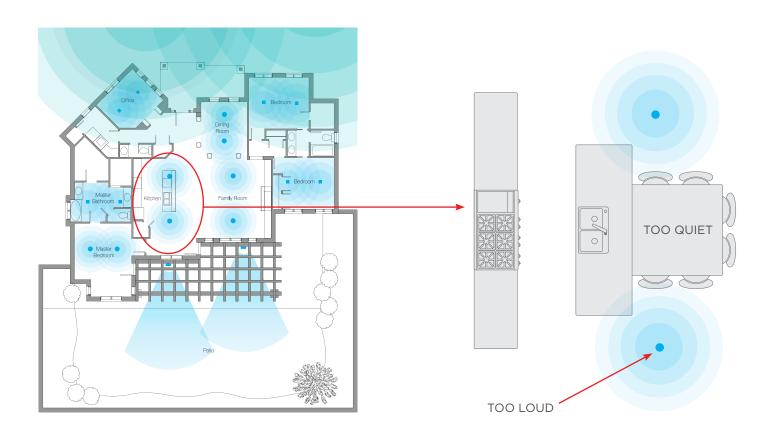


SONANCE DISTRIBUTED AUDIO



TRADITIONAL AUDIO COVERAGE

Only two speakers in a room often results in uneven volume throughout the space; too loud under the speakers and too quiet away from them.



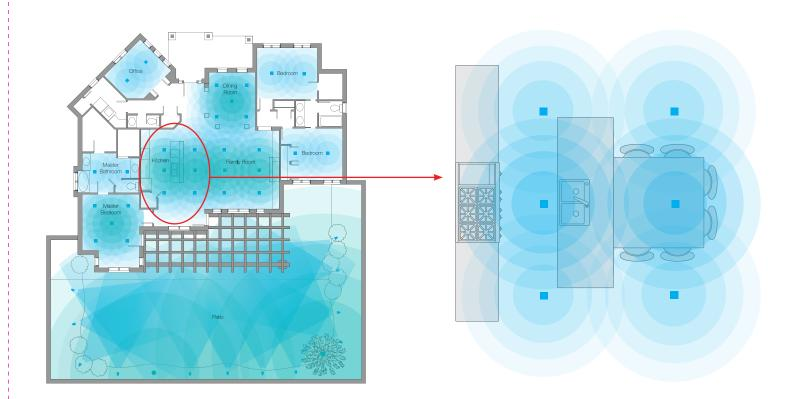
UNBALANCED SOUND

Uneven audio levels will compromise the mood in the room, resulting in "hot spots". Similarly, if there are only two lights in a room, there would be problems with hot spots where some areas are too bright and other areas are too dim.



EVEN, BALANCED COVERAGE

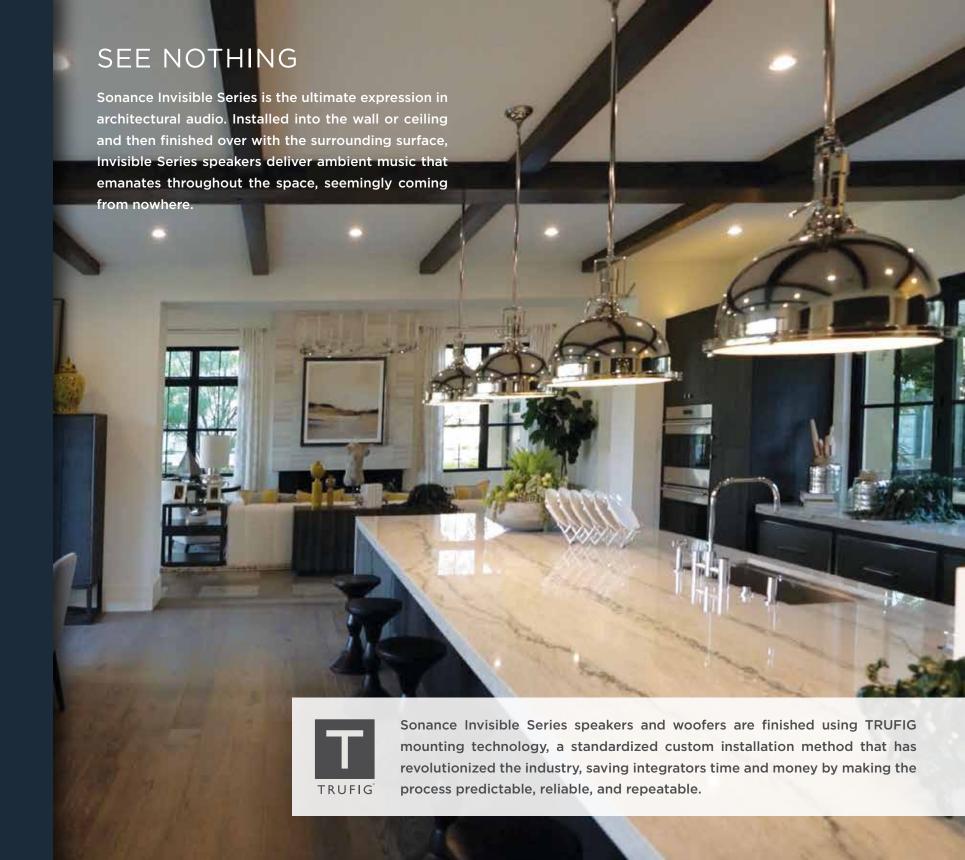
By designing a system of multiple speakers, hidden subwoofers and DSP amplification, sound is evenly distributed throughout the space.




IMMERSIVE SOUND

Sonance audio solutions can scale to meet the need of any space, from the open concept design of a great room to the intimate setting of a smaller bedroom or study. Everyone enjoys the perfect audio level, no matter where they are in the room.





PERFORMANCE AND DESIGN



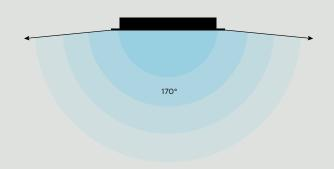
STATE-OF-THE-ART DESIGN AND CONSTRUCTION

Sonance Invisible Series speakers feature a highquality extruded aluminum chassis and injection molded polypropylene diagram for many years of reliable service and peace of mind.



SUPERIOR SOUND

Sonance Invisible Series speakers reproduce full range audio, including crystal clear treble, natural midrange and deep, smooth bass response. The result is best-in-class sonic performance that sets the benchmark for the Invisible Speaker category.



WIDE DISPERSION

Sonance Invisible Series features a best-in-class 170° of dispersion, which means the sound is spread out wider from the speaker, delivering even volume levels and better sound quality throughout the entire space.

SPEAKERS









WOOFER



ISW
Dimensions (WxHxD): 16 1/8" x 24 1/8" x 2"
(410mm x 613mm x 51mm)

CUSTOM PARTS



IS2 Small Space Saver



IS2 Small Enclosure



IS4, IS4 SST, ISW Large Space Saver



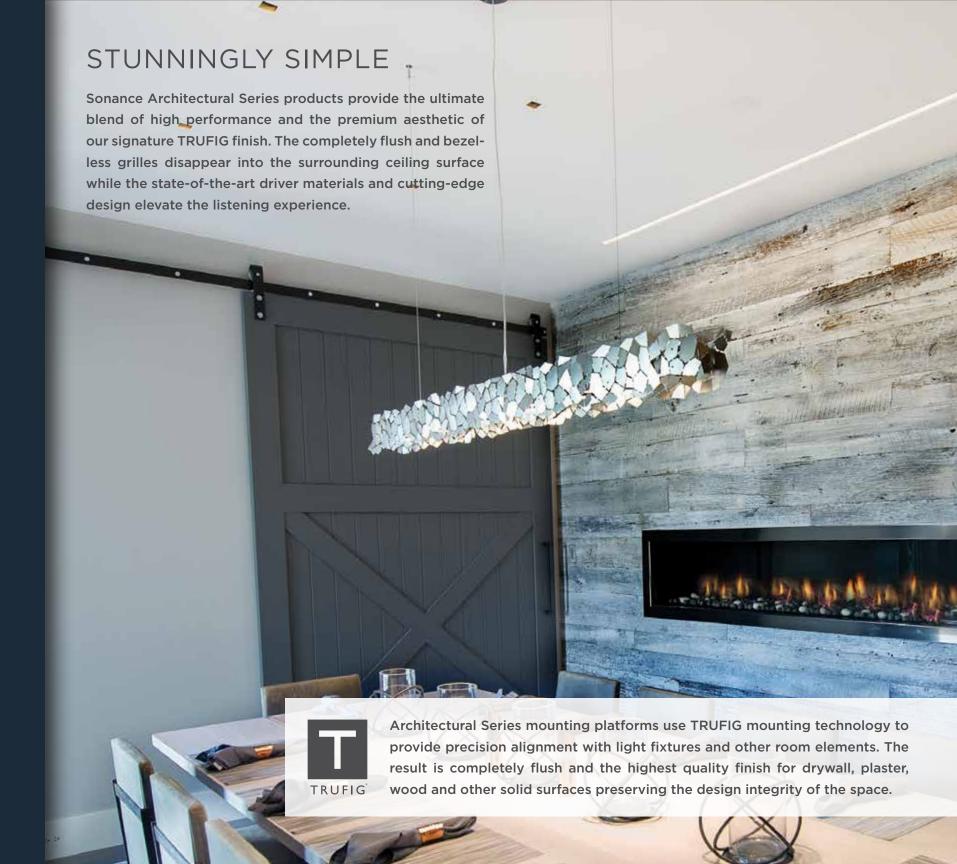
IS4, IS4 SST, ISW Large Enclosure

SMALL 2-WAY IS2

Dimensions (WxHxD): 16 3/32" x 12 3/32" x 2" (409mm x 307mm x 51mm)

LARGE 3-WAY IS4 | IS4 SST | IS4 C

Dimensions (WxHxD): 16 1/8" x 24 1/8" x 3 11/16" (410mm x 613mm x 94mm)



DISCREET OPENING







Round Grille


Square Grille

AS38RS


Dimensions (DiaxD): 3 7/8" x 3 13/16" (99mm x 98mm)



Discreet Gypsum Mounting Platform Round



Discreet Gypsum Mounting Platform Square



Discreet Solid Surface Mounting Platform SQ & R

DISCREET GYPSUM MOUNTING PLATFORM

5/8" (16mm) Square or Round 1/2" (13mm) Square or Round

DISCREET SOLID SURFACE MOUNTING PLATFORM

Square and Round

Dimensions (WxHxD): 12" x 31 7/8" x 1 15/32" (305mm x 810mm x 38mm)

MEDIUM







AS68RS Round Grille


Square Grille

AS68RS

Dimensions (DiaxD): 8" x 5 3/16" (203mm x 132mm)



Medium Gypsum Mounting Platform Round



Medium Gypsum Mounting Platform Square



Medium Solid Surface Mounting Platform SQ $\&~{\rm R}$

MEDIUM GYPSUM MOUNTING PLATFORM

5/8" (16mm) Square or Round 1/2" (13mm) Square or Round

MEDIUM SOLID SURFACE MOUNTING PLATFORM

Square and Round

Dimensions (WxHxD): 16 3/8" x 30 13/32" x 3 13/16" (416mm x 772mm x 97mm)

BANDPASS SUBWOOFERS

Requires DSP 2-150 MKII or DSP 8-130 MKII amplification.









BPS8

ASBPC6RS

Round Grille Square Grille

BPS8

Dimensions (HxWxD): 9 1/4" x 12 5/16" x 24" (235mm x 313mm x 610mm)

Accessories: ASBPC6RS Medium 5/8" (16mm) or 1/2" (13mm) Gypsum MP SQ or R Medium Solid Surface MP SQ & R









BPS6 TL

ASBPC3RS TL Round Grille Square Grille







Square or Round Discreet Gypsum Mounting Platform TL for in-wall applications and shallow depth construction.

Slot Connector



BPS6 TL

Dimensions (HxWxD): 39 3/8" x 11" x 3 3/8" (1000mm x 279mm x 86mm)

Accessories: ASBPC3RS TL 5/8" (16mm) or 1/2" (13mm) Gypsum MP SQ or R TL Thin-line Bandpass Slot Connector









BPS6

Round Grille Square Grille

BPS6

Dimensions (HxWxD): 7 7/8" x 11 15/16" x 15 3/4" (200mm x 303mm x 400mm)



Accessories: ASBPC3RS Discreet 5/8" (16mm) or 1/2" (13mm) Gypsum MP SQ or R Discreet Solid Surface MP SQ & R Thin-line Bandpass Slot Connector





SOLUTIONS FOR ALL Sonance Visual Performance speakers and subwoofers set the industry standard for the visual finish of in-wall and in-ceiling speakers with our award-winning low-profile grille that is paintable to blend into the wall or ceiling surface. With three shapes and four sizes, several performance levels and a range of specialty application speakers, any space or application can have a consistent finish throughout.

PERFORMANCE LEVELS

Sonance Visual Performance Series speakers deliver renowned Sonance audio quality in five performance levels. Constructed from state-of-the-art materials that are extremely rigid and lightweight, Sonance Visual Performance Series speakers enable music to reproduce accurately and with precise detail. With multiple performance levels, there is a Sonance speaker for every ear and every budget.



LEVEL 4

WOOFER: Textured Polypropylene cone,

rubber surround

TWEETER: Powder coated Aluminum dome, Ferrofluid cooled, pivoting



LEVEL 0

WOOFER: Polypropylene cone, rubber surround **MID RANGE:** Polypropylene cone, rubber surround

TWEETER: Cloth dome, Ferrofluid cooled



LEVEL 6

WOOFER: Kevlar/Nomex laminated cone, rubber

surround

MID RANGE: Kevlar/Nomex laminated cone, rubber

surround, pivoting

TWEETER: Powder coated Aluminum dome,

Ferrofluid cooled, pivoting



LEVEL 2

WOOFER: Textured Polypropylene cone, rubber

surround

MID RANGE: Textured Polypropylene cone, rubber

surround

TWEETER: Cloth dome, Ferrofluid cooled, pivoting



LEVEL 8

WOOFER: Carbon Fiber/Rohacell laminated cone, rubber surround, extended pole piece

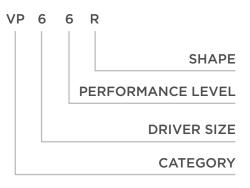
MID RANGE: Carbon Fiber/Rohacell laminated cone,

rubber surround, pivoting

TWEETER: Ceramic dome, Ferrofluid cooled, pivoting

SPEAKER DENOTATION

Sonance speakers can be easily identified by their naming structure.





SQUARE ADAPTER

Square grille adapter allows the flexibility to convert a round inceiling speaker to a square aesthetic without additional cutting into the surface.

DIRECTIONAL WOOFERS AND TWEETERS

Independently pivoting woofers and tweeters allow for placement of speakers where they look great with directionality for the best sonic performance.

COLOR MATCHING

One-piece paintable grilles allow for a single-step painting process, ensuring a high-quality result and accurate color matching that allows them to disappear into the surrounding wall or ceiling.

IN-WALL











VP46R

VP66R



VP38R





VP66



VP62





VP86



4" VP48 | VP46 | VP42

Dimensions (WxHxD): 5 9/16" x 8 7/8" x 3" (142mm x 225mm x 76mm)

6" VP68 | VP66 | VP62

Dimensions (WxHxD): 8 3/8" x 12 1/4" x 3 1/2" (213mm x 311mm x 89mm)

8" VP88 | VP86 | VP82

Dimensions (WxHxD): 10" x 16" x 3 7/8" (254mm x 406mm x 98mm)

IN-CEILING

Square adapter optional



VP64R



VP62R

VP60R

VP80R

SQUARE ADAPTERS

6" C6R | C6R SST

Dimensions (DiaxD): 9" x 3 3/4" (232mm x 95mm)

IN-CEILING C SERIES

Square adapter optional







C6R SST



VP3SQ

Dimensions (WxH): 4 29/32" x 4 29/32" (124mm x 124mm)

VP4SQ

Dimensions (WxH): 7" x 7" (178mm x 178mm)

VP6SQ

Dimensions (WxH): 9 7/8" x 9 7/8" (250mm x 250mm)

VP8SQ

Dimensions (WxH): 11 3/4" x 11 3/4" (299mm x 299mm)

3" VP38R

VP82R

VP86R

Dimensions (DiaxD): 4 5/16" x 3 15/16" (109mm x 99mm)

4" VP48R | VP46R | VP42R

Dimensions (DiaxD): 6 7/8" x 3 3/4" (175mm x 95mm)

6" VP68R | VP66R | VP64R | VP62R | VP60R

Dimensions (DiaxD): 9 3/4" x 4 3/4" (248mm x 121mm)

8" VP88R | VP86R | VP82R | VP80R*

Dimensions (DiaxD): 11 5/8" x 6 1/16" (295mm x 154mm) *VP80R Depth 3 3/4" (95mm)

THIN-LINE / ULTRA THIN-LINE



VP66R TL



VP62R

SST/SUR TL



VP52R UTL



IN-CEILING ROUND VP66R TL | VP62R TL

VP62R SST/SUR TL | VP52R UTL* Dimensions (DiaxD): 9 3/4" x 3 5/32" (248mm x 80mm)

*VP52R UTL Depth 1 7/16" (37mm)

IN-WALL RECTANGLE VP66 TL

Dimensions (WxHxD): 8 3/8" x 12 1/4" x 2 1/2" (213mm x 311mm x 64mm)

EXTREME







VPXT6

VPXT6R SST

VPXT8R

IN-WALL RECTANGLE VPXT6

Dimensions (WxHxD): 8 3/8" x 12 1/4" x 2 1/2" (213mm x 311mm x 64mm)

6" IN-CEILING ROUND VPXT6R | VPXT6R SST

Dimensions (DiaxD): 9 3/4" x 3 1/2" (248mm x 89mm)

8" IN-CEILING ROUND VPXT8R

Dimensions (DiaxD): 11 5/8" x 3 3/4" (295mm x 95mm)

EXTREME SQUARE ADAPTERS





VPXT6SQ

Dimensions (WxH): 9 13/16" x 9 13/16" (250mm x 250mm)

VPXT8SQ

Dimensions (WxH): 11 7/8" x 11 7/8" (302mm x 302mm)

IN-WALL LCR







VP62 LCR

VP66 LCR

VP62 LCR | VP66 LCR

Dimensions (WxHxD): 16 1/8" x 8 3/8" x 3 9/16" (410mm x 213mm x 91mm)

SINGLE STEREO



VP66

SST/SUR



VP46R

SST/SUR



SST/SUR



SST/SUR



SST/SUR

RECTANGLE VP66 SST/SUR

Dimensions (HxWxD): 8 3/8 x 12 1/4" x 3 1/2" (213mm x 311mm x 89mm)

4" ROUND VP46R SST/SUR

Dimensions (DiaxD): 6 7/8" x 3 3/4" (175mm x 95mm)

6" ROUND VP62R SST/SUR | VP66R SST/SUR

Dimensions (DiaxD): 9 3/4" x 4 3/4" (248mm x 121mm)

8" ROUND VP86R SST/SUR

Dimensions (DiaxD): 11 5/8" x 5 7/8" (295mm x 149mm)

PRECONSTRUCTION ACCESSORIES







Round Flex Brackets



PS-60XF 70V Transformer





Cover Plate



Fire-Rated Deep Backcan



Medium and Large Round Acoustic Enclosures

SUBWOOFERS

Requires DSP 2-150 MKII or DSP 8-130 MKII amplification.







BPS6 TL







SUBWOOFER: BPS8

Dimensions (HxWxD): 9 1/4" x 12 5/16" x 24" (235mm x 313mm x 610mm) Required Accessory: VPBPC4R or VPBPC6R

SUBWOOFER: BPS6 TL

Dimensions (HxWxD): 39 3/8" x 11" x 3 3/8" (1000mm x 279mm x 86mm) Required Accessory: VPBPC3R TL or VPBPC3R

SUBWOOFER: BPS6

Dimensions (HxWxD): 7 7/8" x 11 15/16" x 15 3/4" (200mm x 303mm x 400mm) Required Accessory: VPBPC3R







VP85R W

SUBWOOFER: VPSUB

Dimensions (WxHxD): 15" x 15" x 3 7/8" (381mm x 381mm x 98mm)

WOOFER: VP85R W

Dimensions (DiaxD): 11 5/8" x 3 7/8" (295mm x 98mm)

WOOFER: VP85 W

Dimensions (HxWxD): 16" x 10" x 3 7/8" (406mm x 254mm x 98mm)



INDUSTRY-LEADING AMPLIFICATION

When it comes to reliable distributed audio, nobody has been doing it longer than Sonance. Building from the legacy of the original SonAmp 260, recognized as the industry's first distributed audio amplifier, Sonance Digital and DSP Amplifiers utilize cutting-edge technology to bring out the absolute best sonic performance from Sonance speakers.





PERFECTLY TAILORED AUDIO PERFORMANCE

Every space is acoustically different. DSP amplifiers complete every system by offering digital signal processing to optimize the performance of Sonance systems and speakers and to help correct for a room's shape, size, and furnishings. This ensures audiophile clarity in every room.

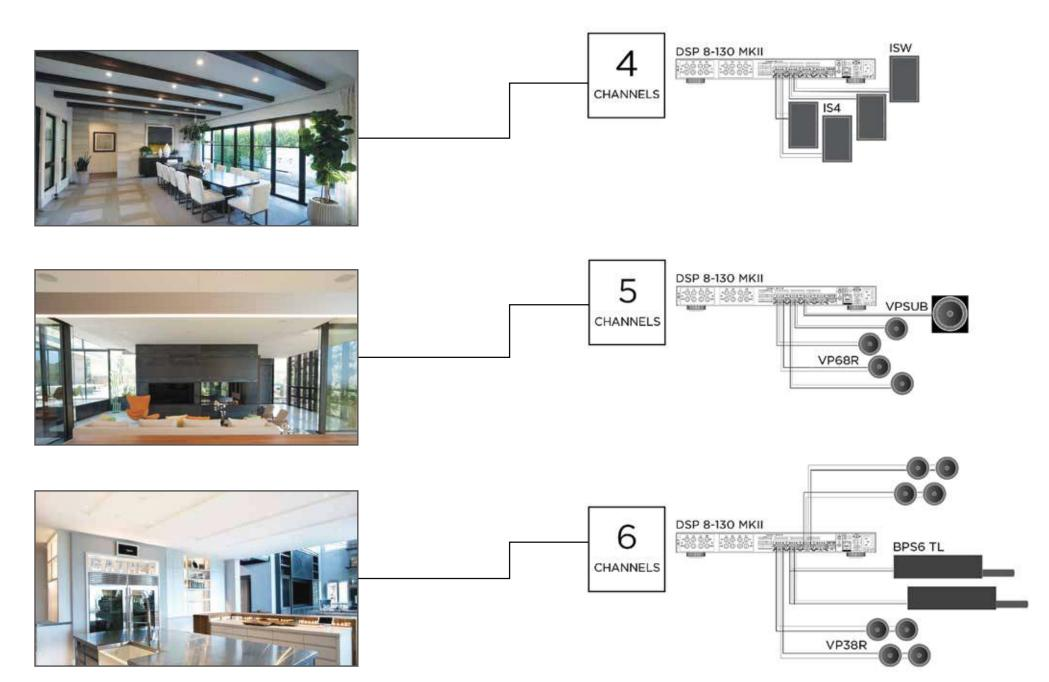
OUTSTANDING AUDIO IN ANY ENVIRONMENT

Sonance DSP amplifiers feature SonARC (Sonance Advanced Room Correction) built right in, providing hundreds of EQ presets designed specifically for Sonance speakers, available through simple pull-down menus. The presets enable effortless DSP without the need for outside hardware, software, and time. Additionally, should there be a need for further customization, SonARC provides a 10-band parametric EQ to optimize sonic performance in any space.



ADAPTABLE AND FLEXIBLE

Whether a space is a new construction, remodel, large or small, DSP amplifiers are powerful and flexible to work with various combinations of Sonance speakers and subwoofers. Sonance also offers 70V/100V DSP amplifiers that can be set for 8 Ohm or 70V/100V applications, making them perfect for commercial applications as well as residential.



DIGITAL AMPLIFIERS





ASAP3D SE



2-100 Output Power per Channel: 100W RMS (8 Ohms)

156W RMS (4 Ohms), 325W (bridged at 8 Ohms)

ASAP3D SE Output Power per Channel: 25W RMS (8 Ohms)

50W RMS (4 Ohms)

12-50 Output Power per Channel: 50W RMS (8 Ohms)

50W RMS (4 Ohms), 100W (bridged at 8 Ohms)

DSP AMPLIFIERS WITH SONARC V2





DSP 2-750 MKII





DSP 2-750 MKII Output Power per Channel: 500W RMS (8 Ohms)

750W RMS (70V), 2000W (bridged at 8 Ohms)

DSP 8-130 MKII Output Power per Channel: 130W RMS (8 Ohms)

145W RMS (4 Ohms), 300W (bridged at 8 Ohms)

DSP 2-150 MKII Output Power per Channel: 150W RMS (8 Ohms)

224W RMS (4 Ohms), 473W (bridged at 8 Ohms)

SR 2-125 Output Power per Channel: 125W RMS (8 Ohms)

200W RMS (4 Ohms)

HIGH-RESOLUTION PLAYBACK

At the core of every Sonance DSP amplifier is a powerful 24 bit/96K DAC, capable of handling a full 4608 Kbps of audio data. Sonance DSP amplifiers enable listeners to enjoy the full clarity and output of whatever audio passes through, from MP3 to full high-resolution audio. Sonance DSP amplifiers prepare any audio system for what's next.



DIGITAL INPUT MODULE & HYBRID INPUT MODULE

Sonance Input Modules are the ultimate enhancements to a Sonance DSP amplifier. These input cards enable a direct connection to a digital source ensuring the signal passes through to the 24 bit/96kHz capable DAC in the amplifier with the shortest signal path possible and at the highest performance level.



Digital Input Module

DIM MODULE

Dimensions (WxHxD): 3" x 1 1/2" x 3 13/32" (75mm x 38mm x 87mm) Depth with RCAs: 3 11/16" (93mm)




Hybrid Input Module


HIM MODULE

Dimensions (WxHxD): 3" x 1 1/2" x 3 13/32" (75mm x 38mm x 87mm) Depth with RCAs: 3 11/16" (93mm)

SONANCE SURROUND SOUND



SURROUND SOUND APPLICATIONS






CASUAL ENTERTAINMENT

With the understanding that not every space is intended to be used as a dedicated theater, Sonance offers an assortment of products to build a stunning surround experience in rooms with unique layouts and space limitations. Sonance surround sound products allow for a superbly immersive experience even in casual viewing and gathering areas.

ULTIMATE EXPERIENCE

For spaces that demand ultimate surround sound immersion, Sonance excels with a selection of dedicated speakers and high-performance subwoofers; fidelity, clarity, and output culminate in breathtaking saturation of all the audio content has to offer.







REFERENCE

Sonance takes entertainment to a whole new level with a range of purpose-built products that are specifically designed to bring out the best in television, movies, gaming and concerts. From living rooms to dedicated home theater spaces, the complete range of Sonance surround sound products delivers an intense and impactful experience to home entertainment.

DESIGNED TO DISAPPEAR

Created for AV Designers building systems that require the best surround sound available with a look that fits the space aesthetically, Sonance Reference speakers provide truly incredible sound. Engineered for an amazing cinema experience in any room, Reference has options for in-wall, in-ceiling and cabinet speakers, and in-wall subwoofers.

MIX AND MATCH

No two spaces are the same, which is why Reference speakers are designed to be mixed and matched to suit any room layout. The consistent drivers and crossover design allow for in-wall, in-ceiling or cabinet speakers to be combined without compromising the sonic performance of the system.

IN-WALL





R2 | R2SUR Dimensions (WxHxD): 8 7/8" x 34 7/8" x 3 7/8"

(225mm x 886mm x 98mm)





R1 | R1SUR Dimensions (WxHxD): 8 7/8 " x 21 3/4" x 3 7/8" (225mm x 553mm x 98mm)

IN-CEILING





R1SURC

R1C | R1CSUR Dimensions (WxHxD): 13 25/32" x 13 25/32" x 7 9/16" (350mm x 350mm x 192mm)

LCR CABINET





R1CAB Dimensions (WxHxD): 7 1/2" x 22" x 9 1/16" (191mm x 559mm x 230mm)



REFERENCE IN-WALL SUBWOOFERS

REFERENCE IN-WALL SYSTEMS





R10SUB



R12SUB



R10SUB ENC





R10SUB ENC System



R12SUB ENC System

R10SUB

Dimensions (WxHxD): 10 7/16" x 10 7/16" x 3 5/32" (265mm x 265mm x 80mm)

R12SUB

Dimensions (WxHxD): 12 3/8" x 12 3/8" x 3 5/32" (314mm x 314mm x 80mm)

R10SUB ENC

Dimensions (WxHxD): 14 1/4" x 47 1/4" x 3 7/16" (362mm x 1200mm x 87mm)

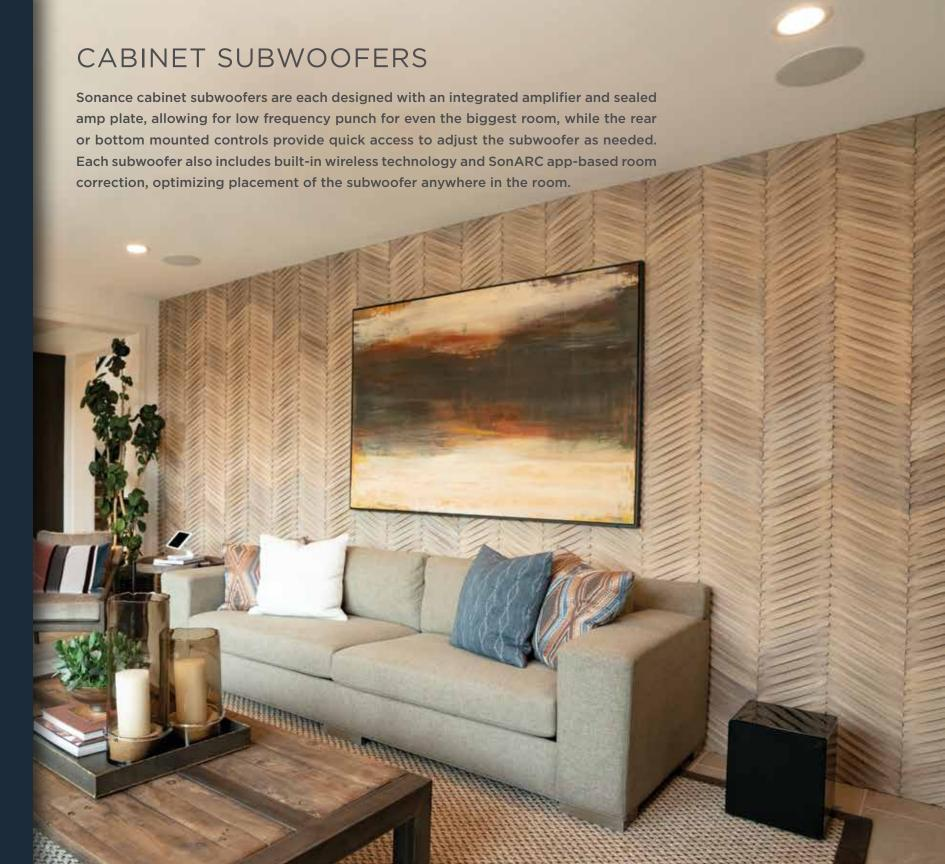
R12SUB ENC

Dimensions (WxHxD): 14 1/4" x 70 7/8" x 3 7/16" (362mm x 1800mm x 87mm)

R10SUB ENC 10" SYSTEM (Includes 2 subwoofers, 2 enclosures, 1 DSP 2-150) Dimensions (WxHxD): 14 1/4" x 47 1/4" x 3 7/16" (362mm x 1200mm x 87mm)

R12SUB ENC 12" SYSTEM

(Includes 2 subwoofers, 2 enclosures, 1 DSP 2-750) Dimensions (WxHxD): 14 1/4" x 70 7/8" x 3 7/16" (362mm x 1800mm x 87mm)



IMPACT SUBWOOFERS

Sonance Impact subwoofers are constructed to deliver powerful, accurate, low-distortion bass in any room. Featuring a glass fiber woofer cone, a sealed amp plate, and a front facing ported design; Impact subwoofers are the perfect low end support for watching TV or movies, playing video games, or listing to music.

ELEGANT AESTHETIC

Impact subwoofers feature a high gloss piano-black finish and black cloth speaker grille to deliver an elegant and minimalistic aesthetic. The cabinet dimensions have been kept to a minimum to reduce the visual impact in the room.



SONARC FOR SUBWOOFERS

The SONARC app allows you to instantly configure the Impact subwoofer for great playback with key adjustment at your fingertips. Let Sonance adjust the Impact subwoofer to the room with SonARC customization within the app.





IMPACT CABINET SUBWOOFERS

Featuring SonARC V2







i8

Dimensions (WxHxD): 12" x 14" x 12" (305mm x 355mm x 305mm)

i10

Dimensions (WxHxD): 14" x 16" x 14" (356mm x 407mm x 356mm)

i12


Dimensions (WxHxD): 16" x 18" x 16" (407mm x 457mm x 407mm)

WIRELESS TRANSMITTER





WIRELESS TRANSMITTER
Dimensions (WxHxD): 1 3/16" x 3 1/8" x 2 1/2"
(30mm x 79mm x 64mm)



D8 SUBWOOFER









D8
Dimensions (WxHxD): 7.5" x 8" x 9" (191mm x 203mm x 229mm)
Available in black and white
Featuring SonARC V2

TINY DESIGN, HUGE SOUND

The Sonance D8 subwoofer features two powerful vibration-canceling 8" (203mm) square drivers, wireless connectivity and our SonARC for subwoofers DSP technology, all within a sleek ultra-compact cabinet.



WIRELESS TRANSMITTER





WIRELESS TRANSMITTER
Dimensions (WxHxD): 1 3/16" x 3 1/8" x 2 1/2"
(30mm x 79mm x 64mm)



SOUNDBARS

Sonance soundbars offer a wide range of solutions that fit any flat panel display from 50" up to 85". Our fixed width soundbars provide a clean aesthetic while our adjustable width soundbars provide onsite adjustability, giving you the ability to perfectly match the width of any display. The minimalistic black perforated metal grille allows for a seamless aesthetic that complements modern display designs, while the true 3-way speaker configuration and state-of-the-art driver materials deliver best-in-class sonic performance with clarity, wide sound stage, and natural playback.

ADJUST TO MATCH YOUR DISPLAY

Sonance adjustable soundbars feature sliding end grilles that are adjusted without the use of tools. Simply loosen the thumbscrew on the back and slide the grille out to perfectly match the width of the display. It couldn't be easier.

SEAMLESS GRILLE SOLUTIONS

Sonance soundbar combines proven Sonance adjustable soundbar performance with a sleek single-piece grille to perfectly match most large video displays with a seamless finish. With a soundbar to fit displays 55", 65", 75" and 85", Sonance soundbar ensures a custom look and finish every time with class-leading audio performance.

TRUE 3-WAY DESIGN

Each of the three speaker chambers features a coaxial 1" (25mm) powder-coated aluminum tweeter, a 4" (102mm) laminated Kevlar and Nomex midrange, paired with dual 4 1/2" (114mm) laminated Kevlar and Nomex woofers. This expertly engineered design delivers sound which is both natural and precise.

SOUNDBAR



SB46-55

Dimensions (WxHxD): 48 5/16" x 5 9/32" x 2 9/16" (1227mm x 134mm x 65mm)

SB46-65

Dimensions (WxHxD): 56 29/32" x 5 9/32" x 2 9/16" (1445mm x 134mm x 65mm)

SB46-75

Dimensions (WxHxD): 66" x 5 9/32" x 2 9/16" (1676mm x 134mm x 65mm)

SB46-85

Dimensions (WxHxD): 75 1/4" x 5 9/32" x 2 9/16" (1911mm x 134mm x 65mm)

ADJUSTABLE-WIDTH SOUNDBAR



SB46M

Dimensions (Adj. WxHxD): 43 7/8" - 59 5/8" x 5 9/32" x 2 9/16" (1114mm - 1514mm x 134mm x 65mm)

SB46I

Dimensions (Adj. WxHxD): 61 1/2" - 77 5/16" x 5 9/32" x 2 9/16" (1562mm - 1964mm x 134mm x 65mm)

SUGGESTED SPEAKER PAIRING



VP46R SST/SUR


VP46R SST/SUR
Dimensions (DiaxD): 6 7/8" x 3 3/4"
(175mm x 95mm)


SUGGESTED SUBWOOFER PAIRING



i10 Dimensions (WxHxD): 14" x 16" x 14" (356mm x 407mm x 356mm)

SONANCE OUTDOOR AUDIO





TRADITIONAL SPEAKER PLACEMENT

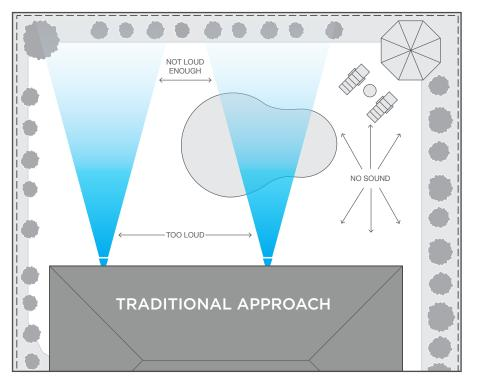
In typical outdoor audio installations a pair of speakers is usually tasked with filling an entire yard resulting in music that is either so loud that is becomes uncomfortable or so soft that it is un-engaging.

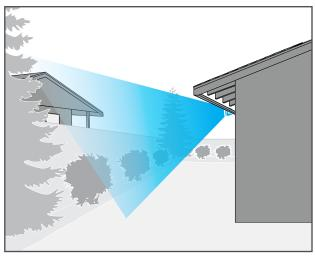
UNEVEN VOLUME

Speaker placement in one location creates very loud areas near those speakers and little to no sound further away. This can impact furniture arrangements and natural gathering areas.

UNBALANCED COVERAGE

It is easy to move in and out of the left and right channels and miss discrete information in the audio.





UNWANTED NOISE

Audio can spill over to neighboring properties creating unwanted disturbances.

DISCREET AUDIO SOLUTIONS

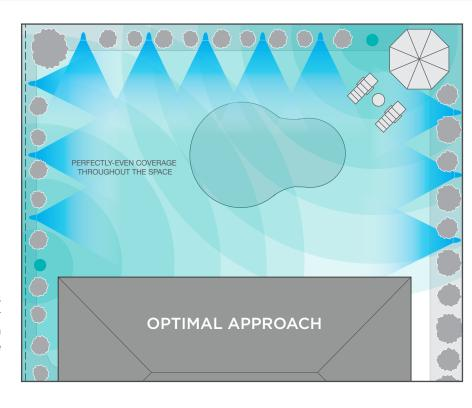
Designing a system composed of satellite speakers, subwoofers, amplifiers and DSP technology helps envelop a space fully in clear and balanced audio.

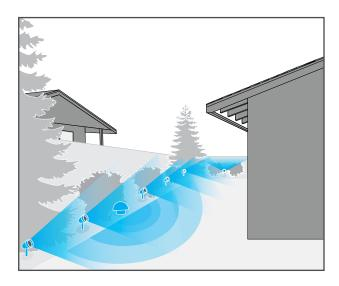
EVEN VOLUME

This approach is similar to a well layered lighting design that has no hot spots or dark spots, but rather provides smooth even coverage throughout the area.

EVEN, BALANCED COVERAGE

With satellite speakers and buried subwoofers strategically arranged around the perimeter of the property, audio is able to cover the area from all angles and comfortably immerse the audience.





NO DISTURBANCES

By positioning the system's speakers and subwoofers toward the listening area, no sound is projected out to the neighbors.





WEATHER THE ELEMENTS

Sonance Landscape Series speakers and subwoofers are designed to operate under the most extreme weather conditions, from -20 to 190°F (-29 to 88°C). Triple sealed enclosures, waterproof connectors and marine grade components ensure SLS will stand up to the harshest elements including surf, sun, sand and snow.

















FLEXIBLE INSTALLATION

SLS speakers feature versatile mounting hardware options, allowing them to be positioned strategically to create the optimal sound experience.



ACCESSORIES



18" Premium Aluminum Ground Stake



9" Ground Stake



Surface Mount



Tree Mount



SATELLITES



LS6T SAT

(297mm x 189mm)





LS4T SAT

LS4T SAT
Dimensions (LxDia): 8 1/16" x 5 1/8"
(205mm x 130mm)

SUBWOOFERS







LS12T SUB



HS12T SUB

 $LS15T \; SUB \\$ Overall Dimensions (WxH): 21 1/4" x 33 19/32" (540mm x 853mm)

LS12T SUBOverall Dimensions (WxH): 16 31/32" x 29 1/8" (431mm x 740mm)

HS12T SUB Dimensions (WxHxD): 16 1/8" x 16 1/8" x 16 1/8" (410mm x 410mm)

SATELLITE SPEAKERS

Sonance Landscape Series satellite speakers are selectable for 70V/100V or 8 Ohm configuration and are designed borrowing performance features proven successful by other Sonance products. With new larger Klippel distortion treated drivers as seen in VP Extreme and the same Sonance Laminated Core Transformer as Sonance Professional Series products, SLS satellite speakers provide smooth, effortless bass and clear and natural treble.





SMOOTH AND POWERFUL BASS RESPONSE


Sonance Landscape Series subwoofers are available in 12" (305mm) and 15" (381mm) in-ground or 12" (305mm) hardscape solutions and are also 70V/100V or 8 Ohm configurable. With a laminar flow port supporting the in-ground subs and the Sonance Laminated Core Transformer featured in all three subs, Sonance Landscape Series subwoofers present the perfect punch for outdoor environments, filling the space with depth and detail.







SONANCE GARDEN SERIES





SONANCE GARDEN SERIES

FEATURES AND FLEXIBILITY

Featuring a 3.5" (89mm) anodized aluminum woofer and a 3/4" (19mm) polyurethane dome tweeter, the Sonance Garden Series two-way satellite design brings surprising detail to outdoor spaces. The replaceable grille makes servicing the system a breeze and the adjustable speaker knuckle allows the SGS SAT to be precisely positioned for great coverage. The system installation is flexible with multiple available installation options, from the included 1/2" (13mm) NPS ground stakes to the optional surface mount or tree mount accessories.

The 10" (254mm) dual voice coil, in-ground subwoofer provides amazing bass to complete the outdoor music experience. Taking advantage of our latest laminar flow port design, the SGS SUB delivers smooth bass that is ready for the elements. The high-density polyethylene enclosure is fully sealed and non-corroding, ensuring years of enjoyment.

WEATHER THE ELEMENTS

The Sonance Garden Series speakers and subwoofers are designed to operate under the most extreme weather conditions, from -20 to 190°F (-29 to 88°C). Triple sealed enclosures, waterproof connectors and marine grade components ensure SGS will stand up to the harshest elements including surf. sun. sand and snow.













SUN







SGS 8.1 SYSTEM

Sonance Garden Series is flexible for system design from a single four conductor wire. Our DSP Amplifiers will support speaker layouts of 8.1/8.2, 12.1/12.2 up to 16.1/16.2 configurations, helping to set the mood for engaging outdoor music in spaces up to 3,500 square feet (325 square meters). Sonance Garden Series can be expanded for up to 16 speakers and two subwoofers on a single amplifier.



SGS 8.1 SYSTEM

SGS ADD-ON PRODUCTS

2-125 AMPLIFIER



SGS SATELLITE 4-PACK




SGS SAT 4-PACK
Dimensions with Stake (LxDia.): 16 1/2" x 4 1/2"
(419mm x 114mm)

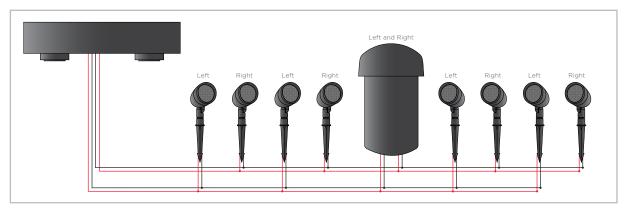
SGS SUBWOOFER



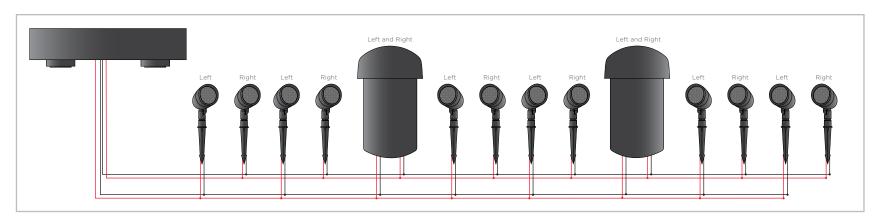
SGS SUB
Overall Dimensions (LxDia.): 24 13/16" x 15"
(630mm x 381mm)



SONANCE GARDEN SERIES CONFIGURATIONS



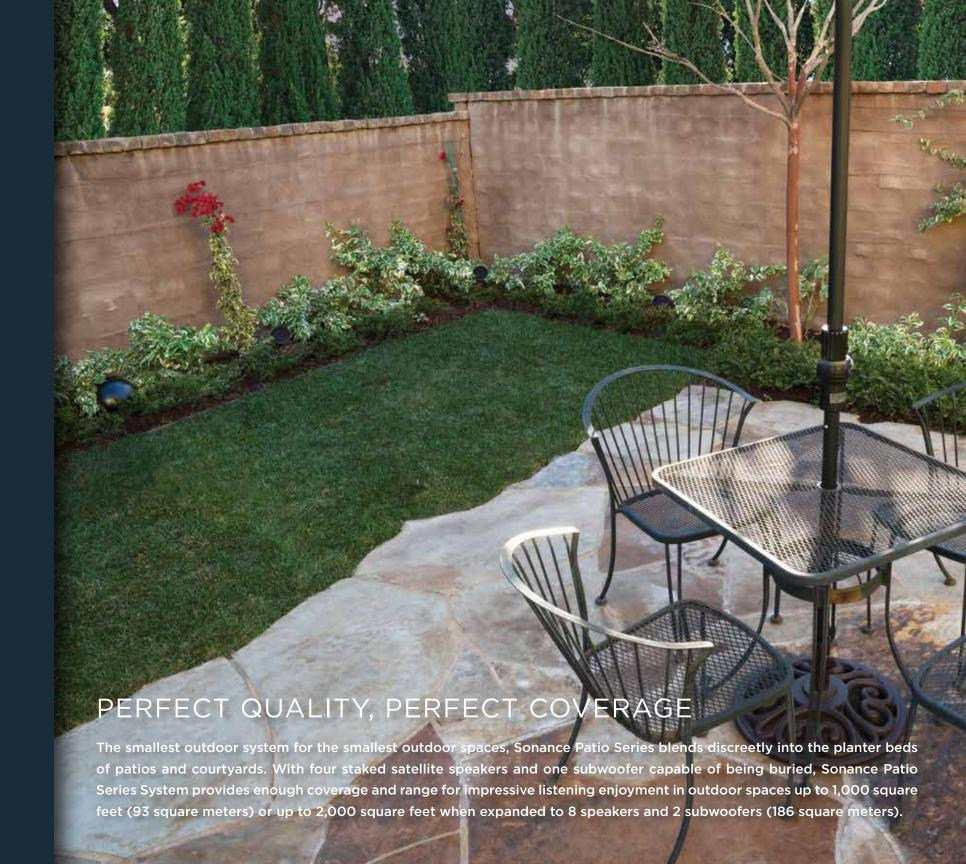
SONANCE GARDEN SERIES 8:1 CONFIGURATION



SONANCE GARDEN SERIES 12:2 CONFIGURATION



SONANCE GARDEN SERIES 16:2 CONFIGURATION



DESIGNED TO DISAPPEAR

Sonance Patio Series speakers and subwoofers are made from weatherized, earth-toned materials to beautifully blend in with the landscape surrounding it, allowing the system to disappear into your space.





SONANCE PATIO SERIES 4.1 SYSTEM WITH AMPLIFIER



SONANCE Patio Series 4.1 System with SR 2-125 Amplifier

SONANCE PATIO SERIES 4.1 SYSTEM



SONANCE Patio Series 4.1 System without Amplifier

VP EXTREME Visual Performance Extreme carries the design success of Sonance Visual Performance speakers delivered in a highly enduring construction for extreme elements making them perfect for marine environments, patios, saunas and spas.


EXTREME POST CAPTURE


With extreme circumstances in mind, Sonance developed Extreme Post Capture grille retention technology (XPC) to securely grip each Extreme grille to its speaker. This protects the grilles from harsh encounters with wind and high pressure washing. Extreme square grille adapters and grilles seamlessly transform any Extreme round speaker into a square finish without the need for additional cutting. Also featuring Sonance XPC technology, square grilles will remain intact when presented with intense wind or water.





SQUARE ADAPTERS





VPXT8SQ

Dimensions (WxH): 11" x 11" (279mm x 279mm)

VPXT6SQ

Dimensions (WxH): 9 7/8" x 9 7/8" (251mm x 251mm)

IN-WALL



VPXT6
Dimensions (WxHxD): 8 3/8" x 12 1/4" x 2 1/2"
(213mm x 311mm x 64mm)

IN-CEILING








VPXT6R



VPXT6R SST

VPXT8R Dimensions (DiaxD): 11 5/8" x 3 3/4" (295mm x 95mm)

VPXT6R | VPXT6R SST Dimensions (DiaxD): 9 3/4" x 3 1/2" (248mm x 89mm)





MARINERS

Sonance Mariner speakers feature an innovative front-mounted terminal connection that not only makes wiring easier, it safeguards the speaker terminals against moisture and the elements. Mariner speakers feature an exclusive Fastmount® bracket system that enables simple push and lock to fasten each speaker into place - no threaded knobs or extra hardware necessary. Once mounted, the speaker can be easily pivoted to direct the sound where you want it, and they will stay where you position them without drooping or slipping over time. Finished with a perfect fit trimless grille engineered to remain securely in place, Mariner speakers will contribute a sleek and clean look to any outdoor space.



ROCKS

Sonance rock speakers utilize a durable weatherresistant construction that is built to withstand the harshest outdoor environments. Featuring waterproof drivers, the Sonance RK63 and RK83 deliver clean articulate sound while standing up to the elements. For those wanting even more impressive sound outdoors, the optional RK10W subwoofer features the same durable construction with a 10" (254mm) polypropylene cone woofer for added bass response.

MARINERS

Available in black and white



Mariner 54 SST















SMALL MARINER 54 | MARINER 54 SST | MARINER 56 Dimensions (WxHxD): 6 3/8" x 10 3/32" x 5 11/16" (162mm x 256mm x 144mm)

MEDIUM MARINER 64 | MARINER 64 SST | MARINER 66 Dimensions (WxHxD): 7 1/2" x 12 5/32" x 6 7/8" (191mm x 308mm x 174mm)

LARGE MARINER 86 Dimensions (WxHxD): 9" x 14" x 8 19/32" (229mm x 356mm x 218mm)

ROCKS

Available in brown and granite





RK63

RK83

MEDIUM RK63

Dimensions (WxHxD): 13 3/4" x 11" x 11" (349mm x 279mm x 279mm)

LARGE RK83

Dimensions (WxHxD): 17 1/4" x 12 1/2" x 14" (438mm x 318mm x 356mm)

ROCK WOOFER


Available in brown and granite




RK10W Woofer

RK10W Dimensions (WxHxD): 19 3/8" x 16 7/8" x 14 3/8" (492mm x 429mm x 365mm)

SONANCE COMMERCIAL SOLUTIONS







INVISIBLE SERIES

Sonance offers a completely invisible solution intended for commercial applications requiring ultimate elegance. The IS4 C is specified exclusively in many retail spaces for luxury boutique brands throughout the world. Its use of the Sonance Laminated Core Transformer for 70V/100V flexibility makes it a powerful and desirable option for the demands of commercial spaces.



SONANCE COMMERCIAL OUTDOOR

Sonance outdoor solutions are widely used in amusement parks, wineries, hotels, resort gardens, and golf courses around the globe. Whether it is a Sonance Landscape Series product, Sonance Omnidirectional OMNI-6T, or an 8 Ohm Sonance speaker with the Sonance 70V transformer (PS-60XF), each product has the performance and aesthetic to match any commercial landscape.



IPORT

IPORT by Sonance offers elegant solutions for the home and business. Transforming the way dedicated use tablets are incorporated into the workplace, IPORT continues to redefine where and how businesses use tablets in applications like hotel rooms, corporate offices, yachts, and fleet vehicles. IPORT products solve real business problems and enhance the usability of tablets.



SONANCE 70V DSP AMPLIFIERS

Sonance 70V DSP Amplifiers are a powerful way to complete any commercial audio system. With Sonance DSP curves to satisfy adjustments and tuning for speaker placement and atmosphere, Sonance amplifiers perfectly optimize any commercial system.







APPLICATIONS

The textured dark brown enclosure blends beautifully into ground cover, garden beds and foliage allowing the OMNI-6T to disappear into both commercial and residential applications such as resort gardens, hotel pool areas, theme parks, outdoor shopping malls, and estate gardens.

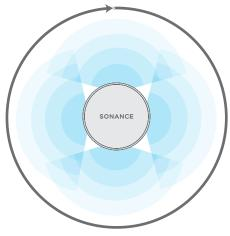
OMNIDECTIONAL OUTDOOR SPEAKER



Dimensions (DiaxH): 14 1/2" x 12" (368mm x 305mm)

SPEAKER FEATURES

The OMNI-6T features a 60W 70V/100V Sonance Laminated Core Transformer with multiple transformer taps and an 8 Ohm bypass for superior sonic performance and simply executed system setup. Install OMNI-6T buried or above ground, as a system comprised of multiple OMNI speakers or integrated as part of a Sonance Landscape Series system or Professional Series system. It is the ideal outdoor solution for both commercial and residential landscapes.



Four-Tweeter Array 360° Coverage Plan View

360° DISPERSION

OMNI-6T provides truly omnidirectional coverage. With its wideband, four-tweeter array and its up-firing 6.5" (165mm) woofer, the Sonance OMNI-6T achieves full fidelity and full range performance.



PERFORMANCE Sonance Professional Series products are changing the commercial audio scene. Each speaker is equipped with class-leading sensitivity, sonic performance, and an exceptional off-axis response. The product family also features consistent voicing across the range and a full-fidelity transformer for uncompromising tonality. In response to industry demand, each product comes ready to easily install with uncomplicated hardware included in the box. The Sonance PS-60XF 70V Transformer allows any Sonance 8 Ohm speaker to be converted for 70V/100V installations, unleashing endless possibilities for Sonance commercial system designs.

IN-CEILING

- · UL 1480 & UL 2043 Certified
- · Two-Way Pivoting Tweeter
- · Finger-Adjustable Tap Switch
- · Integrated Backcan
- · One-Piece Magnetic
 Paintable Grille
- · Optional Black Grille
- Optional Square Adapter in Black or White Grille Options

SURFACE MOUNT

- UL 1480, IPX4, MIL SPEC 810, & UV IEC 529 Certified
- · Powder Coated Aluminum Grille
- · Black or White Paintable Options
- · Front-Mounted Tap Switch
- Front-Mounted Connector with Cover
- · FastMount® Bracket System

PENDANT

- · UL 1480 & UL 2239 Certified
- · Two-Way Pivoting Tweeter
- · One-Piece Magnetic Grille
- · Black or White Paintable Options
- · Front-Mounted Tap Switch
- · Hanger and Connector Cover
- · Ships with Gripple Mounting Kit

SUBWOOFER

- · 70V/100V with 8 Ohm Bypass
- · Movable Port for Orientation
- · Optional Low-Profile Bracket
- · Fly-Points for Suspension Mounting
- · Under-Seat Mounting
- · Cable Strain Relief

IN-CEILING

Available in black or white grille





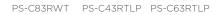


PS-C83RT









PS-C43RT

Dimensions (DiaxD): 6 5/16" x 7" (160mm x 178mm)

PS-C63RT

Dimensions (DiaxD): 9 1/8" x 8 7/8" (232mm x 225mm)

PS-C83RT | PS-C83RWT

Dimensions (DiaxD): 11 1/16" x 9 27/32" (281mm x 250mm)

PS-C43RTLP

Dimensions (DiaxD): 9 1/8" x 3 7/16" (232mm x 87mm)

PS-C63RTLP

Dimensions (DiaxD): 11 1/16" x 4 3/8" (281mm x 111mm)

PENDANT

Available in black and white









PS-P83WT

PS-P43T

Dimensions (DiaxH): 6 5/16" x 11" (160mm x 280mm)

PS-P63T

Dimensions (DiaxH): 9 1/8" x 15 19/32" (232mm x 396mm)

PS-P83T | PS-P83WT

Dimensions (DiaxH): 11 1/16" x 19 23/32" (281mm x 500mm)

SURFACE MOUNT

Available in black and white











PS-S63T P

PS-S83T

T PS-S83WT

PS-S43T

Dimensions (WxHxD): 9 1/4" x 5 15/32" x 4 13/16" (235mm x 139mm x 122mm)

PS-S53T

Dimensions (WxHxD): 10 3/32" x 6 3/8" x 5 11/16" (256mm x 162mm 144mm)

PS-S63T

Dimensions (WxHxD): 12 1/8" x 7 1/2" x 6 7/8" (309mm x 191mm x 174mm)

PS-S83T | PS-S83WT

Dimensions (WxHxD): 14" x 9" x 8 19/32" (356mm x 229mm x 218mm)

SUBWOOFER




PS-S210SUBT


Dimensions (LxWxH): 33" x 13 25/32" x 9" (838mm x 350mm x 229mm)



At IPORT, we believe in enhancing the utility of a dedicated-use tablet at home and at work by combining design, technology, and function so that you can experience iPad® in a whole new way. HOLD. CHARGE. PROTECT. IPAD®









CORPORATE

FOOD & BEVERAGE

FLEET

HOLD. CHARGE. PROTECT.

IPad has become the go-to device to control the appdriven connected home. We believe that by creating ways to hold, charge and protect it, iPad transforms into an epic dedicated controller. Whether on the wall in fixed locations or free-floating throughout the home, IPORT offers a range of charging and mounting systems that add much-needed accessibility to iPad in home control applications.

It gets even better with optional hard buttons embedded in our enclosures that provide instant shortcuts to scenes and key functions for nearly any control system. Say hello to the IPORT family of products: enhancing the user experience of the app-driven connected home.



IPORT LUXE

The premium wireless charging and mounting system for iPad designed for charging on table-top or on-wall. Available in silver, black and white.



Case



BaseStation



WallStation



Wall Adapter Kit

LUXE CASES

iPad mini 4, iPad mini (5th gen) iPad (5th & 6th gen) iPad Pro 10.5-inch iPad Air 10.5-inch (3rd gen) iPad 10.2-inch (7th gen)

LUXE CHARGING STATIONS

WallStation BaseStation

LUXE ACCESSORIES Wall Adapter Kit



IPORT LAUNCH

A wireless charging system for iPad designed to hold, charge and protect iPad on a table, wall or in a vehicle. Available in silver, black and white.



Case



BaseStation



WallStation

LAUNCH SLEEVES

iPad mini 4, iPad mini (5th gen) iPad (5th & 6th gen) iPad Pro 10.5-inch iPad Air 10.5-inch (3rd gen) iPad 10.2-inch (7th gen)

LAUNCH CHARGING STATIONS

Launch WallStation Launch BaseStation



IPORT SURFACE MOUNT

The most elegant way to mount iPad on a wall or solid surface. Available in black and white.



T

T

Surface Mount



Surface Mount with Buttons

SURFACE MOUNT SYSTEM

iPad mini 4, iPad mini (5th gen) iPad (5th & 6th gen) iPad Pro 10.5-inch iPad Air 10.5-inch (3rd gen) iPad 10.2-inch (7th gen)

SURFACE MOUNT 6 BUTTONS SYSTEM

iPad mini 4, iPad mini (5th gen) iPad (5th & 6th gen) iPad Pro 12.9-inch (1st & 2nd gen)

SURFACE MOUNT 10 BUTTONS SYSTEM

iPad mini 4, iPad mini (5th gen) iPad (5th & 6th gen) iPad Pro 12.9-inch (1st & 2nd gen)



xPRESS

The Audio Keypad for Sonos®, allows you to control your Sonos® device anywhere, anytime. Play music, adjust volume, skip tracks, and assign favorites with the press of a button.



xPRESS Audio Keypad

xPRESS AUDIO KEYPAD xPRESS

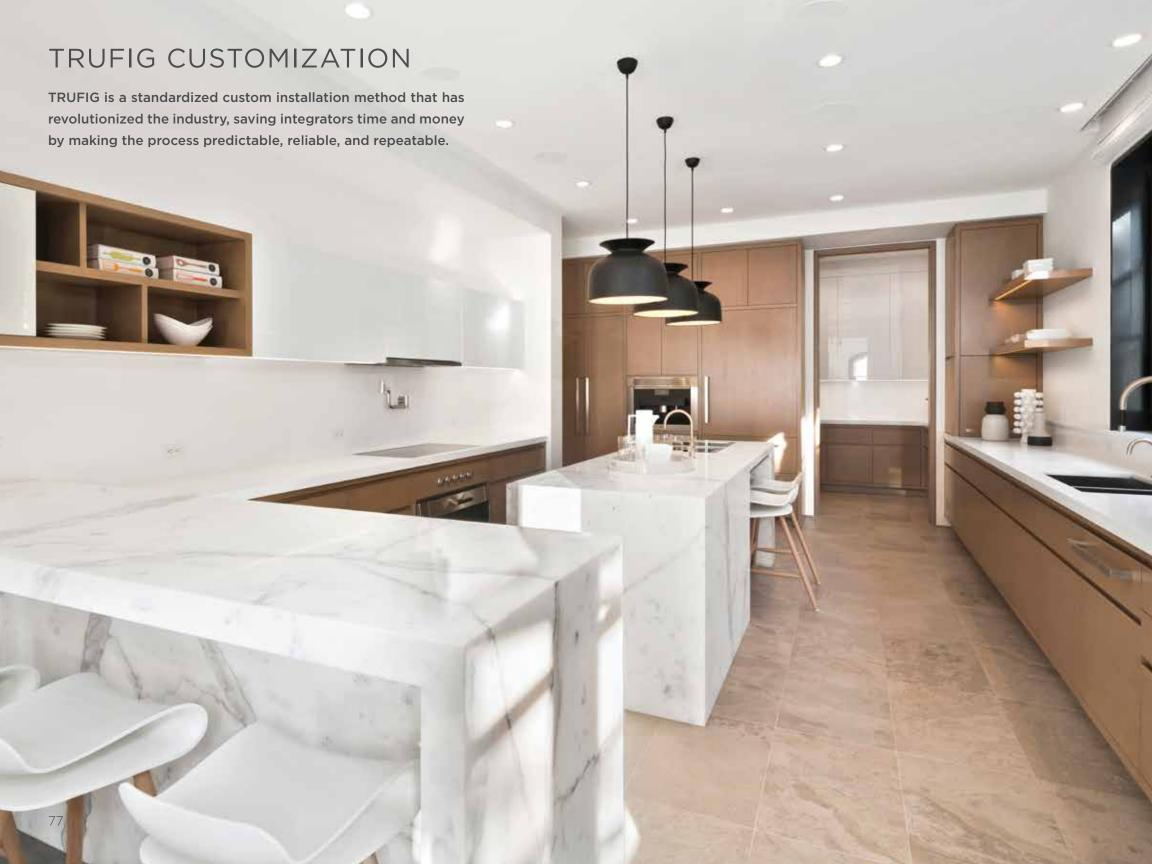
SONANCE TRUFIG

Sonance has long been the pioneer for disguising technology. Blending into architecture and design does not stop with speakers. With TRUFIG mounting technology, Sonance can disguise most technical elements within a room, from keypads, touch panels, and outlets, to HVAC vents and linear diffusers. Sonance continues to evolve the TRUFIG finish beyond sound to blend technology into any design.

DESIGNED TO DISAPPEAR.







RESERVE

TRUFIG mounting platforms reserve the install location, allowing for precision placement and a clear distinction for other trades during construction.


ALIGN

The alignment process provides accurate leveling with the surrounding surface; the kind of details that Sonance believes makes all the difference.

FINISH

Once the Sonance TRUFIG components are in place, the surface can be finished around it, revealing a stunning elegance that allows the room design to prevail.







SOLUTIONS

TRUFIG can be applied across multiple disciplines and integrated into many surfaces.

- · Wiring Devices & Lighting Control
- · Touch Panels & iPad
- · HVAC
- · Linear Diffuser
- · Blank Fascia
- · Sonance Architectural Series Speakers
- · Sonance Invisible Speakers

FINISHES

The complete TRUFIG system installs flush with the wall, ensuring the integrity of the design space is not compromised. TRUFIG fascias are delivered in paintable white to allow faux painted finish matching on site by a qualified tradesperson. Explore the versatility that allows you to customize each device to match any surface.









Custom Projects



HVAC





Linear Diffusers



















SONANCE DESIGN SERVICES

Ready to experience Sonance but not sure where to begin? Let us customize a layout for you. Sonance offers design services to support our customers. Our role is to help you maximize the value and performance of your Sonance speaker system. Service representatives are available whenever you need them to make sure your system performs as expected.

Contact Sonance Design Services at www.designservices@sonance.com



OUTDOOR DESIGN

Landscape Series Design Service provides a custom layout program for Sonance Landscape Series speaker systems. This service will convert any project's landscape plan into a discreet layout for each zone showing the best possible placement for all of the satellites and subwoofers, along with the appropriate recommended amplification.



INDOOR AND COMMERCIAL DESIGN

Sonance Design Services also provides a custom layout program for all Reference, Visual Performance, Architectural Series, Invisible Series, and Professional Series speaker systems. Sonance's Design Services will convert any CAD or house plan into a customized layout for each audio zone showing the expert recommendation for placement.

SONANCE PRODUCT INDEX

DISTRIE	BUTED AUDIO				DISTR	IBUTED AUDIO CONTINUED		
INVISIBLE	SERIES				SKU	MODEL	UOM	PAGE
		LIOM	DACE		93020	VP62R TL	PR	21
SKU 92965	MODEL IS2	UOM PR	PAGE 16		93021	VP66R TL	PR	21
92966	152 1S4	PR	16		93022	VP62R SST/SUR TL	EA	21
92968	IS4 SST	EA	16		93368	VP52R UTL	PR PR	21
40127	IS4 C	EA	16		93338 93339	VPXT6 VPXT6R	PR PR	22 22
92967	ISW	EA	16		93340	VPXT6R SST	EA	22
92969	IS2 Small Enclosure	EA	16		93341	VPXT8R	PR	22
92970	IS4, IS4 SST, ISW Large Enclosure	EA	16		93342	VPXT6SQ Square Adapter & Grille	PR	22
92722	IS2 Small Space Saver	EA	16		93343	VPXT8SQ Square Adapter & Grille	PR	22
92723	IS4, IS4 SST, ISW Large Space Saver	EA	16		93028	VP62 LCR	EA	22
ARCHITE	CTURAL SERIES				93084	VP66 LCR	EA	22
	AS38RS	Ε.Δ	18		93023	VP46R SST/SUR	EA EA	22
93041 93042	ASSORS AS68RS	EA EA	18		93024 93025	VP62R SST/SUR VP66R SST/SUR	EA	22 22
93044	BPS8	EA	18		93025	VP86R SST/SUR	EA	22
93074	ASBPC6RS	EA	18		93027	VP66 SST/SUR	EA	22
93049	1/2" Medium Gypsum Mounting Platform Round	EA	18		93044	BPS8	EA	22
93050	1/2" Medium Gypsum Mounting Platform Square	EA	18		93097	VPBPC6R	EA	22
93051	5/8" Medium Gypsum Mounting Platform Round	EA	18		93324	BPS6 TL	EA	22
93052	5/8" Medium Gypsum Mounting Platform Square	EA	18		93334	VPBPC3R TL	EA	22
93055	5/8" Solid Surface Medium Mounting Platform Round & Square	EA	18		93043	BPS6	EA	22
93324	BPS6 TL	EA	18		93118	VPBPC3R	EA	22
93335	ASBPC3RS TL Trim Ring & Grilles	ΕA	18		93353	VPSUB	EA	22
93362	1/2" Discreet Gypsum Mounting Platform Round TL	EA	18		92741	VP85R W	EA	22
93363	1/2" Discreet Gypsum Mounting Platform Square TL	EA	18		92740	VP85 W	EA	22
93364 93365	5/8" Discreet Gypsum Mounting Platform Round TL 5/8" Discreet Gypsum Mounting Platform Square TL	EA EA	18 18		C SERIE	· c		
93043	BPS6	EA	18				PR	21
93073	ASBPC3RS	EA	18		93124	C6R	EA	21
93045	1/2" Discreet Gypsum Mounting Platform Round	EA	18		93125	C6R SST	LA	21
93046	1/2" Discreet Gypsum Mounting Platform Square	EA	18		AMPLIF	IEDS		
93047	5/8" Discreet Gypsum Mounting Platform Round	EA	18					
93048	5/8" Discreet Gypsum Mounting Platform Square	EA	18		93091	SONAMP 2-100	EA	26
93053	5/8" Solid Surface Discreet Mounting Platform Round & Square	EA	18		92446	SONAMP ASAP3D SE	EA	26
93367	Thin-Line Bandpass Slot Connector	EA	18		93092 93378	SONAMP 12-50 DSP 2-150 MKII	EA EA	26 26
VICITAL D	ERFORMANCE				93379	DSP 2-750 MKII	EA	26
VISUAL P	ERFORMANCE				93331	DSP 8-130 MKII	EA	26
93000	VP42	PR	21		93135	SR 2-125	EA	26
93001	VP46	PR	21		93099	Digital Input Module	EA	26
93002	VP48	PR	21		93361	Hybrid Input Module	EA	26
93003	VP62	PR	21					
93004 93005	VP66 VP68	PR	21 21		VISUAL	PERFORMANCE ACCESSORIES		
93005	VP82	PR PR	21		92246	Large Rectangle Flex Bracket	5PR	_
93007	VP86	PR	21		92336	Medium Rectangle Flex Bracket	5PR	_
93008	VP88	PR	21		92470	Small Rectangle Flex Bracket	5PR	-
93117	VP38R	EA	21		92247	Large Round Flex Bracket	5PR	22
93009	VP42R	PR	21		92337	Medium Round Flex Bracket	5PR	22
93010	VP46R	PR	21		92471	Small Round Flex Bracket	5PR	22
93011	VP48R	PR	21		92344	Medium Square Flex Bracket	5PR	-
93088	VP60R	PR	21		92475	Medium LCR Flex Bracket	EA	-
93012	VP62R	PR	21		92066 92067	Medium Rectangle Masonry Bracket	PR PR	-
93013	VP64R	PR	21		91708	Small Rectangle Masonry Bracket Large Rectangle Acoustic Enclosure	EA	-
93014	VP66R	PR	21		91687	Medium Rectangle Acoustic Enclosure	EA	_
93015 93089	VP68R VP80R	PR PR	21 21		91900	Large Round Acoustic Enclosure	EA	22
93089	VP82R	PR PR	21		91688	Medium Round Acoustic Enclosure	EA	22
93017	VP86R	PR	21		92242	Large Rectangle Retrofit Enclosure	PR	-
93018	VP88R	PR	21		92342	Medium Rectangle Retrofit Enclosure	PR	-
93120	VP3SQ Square Adapter & Grille	EA	21		92442	Small Rectangle Retrofit Enclosure	PR	-
93029	VP4SQ Square Adapter & Grille	PR	21		92243	Large Round and Square Retrofit Enclosure	PR	22
93030	VP6SQ Square Adapter & Grille	PR	21		92343	Medium Round and Square Retrofit Enclosure	PR	22
93031	VP8SQ Square Adapter & Grille	PR	21		92443	Small Round and Square Retrofit Enclosure	PR	22
93019	VP66 TL	PR	21		92836 40195	Medium LCR Retrofit Enclosure	EA EA	- 22
				I	40133	PS-60XF 70V Transformer	EA	

SONANCE PRODUCT INDEX

SURROU	ND SOUND				E PATIO SERIES			
REFERENC	E			93429 93430	Patio 4.1 System + Amplifier Patio 4.1 System	EA FA	56 56	
SKU	MODEL	UOM	PAGE	33430	ratio 4.i System	EA	30	
93344 93345	R1 R1SUR	EA	32	VP EXTRE	EME			
93346	RISUR R2	EA EA	32 32	93338	VPXT6	PR	58	
93347	R2SUR	ĒA	32	93339	VPXT6R	PR	58	
93348	R1CAB	EA	32	93340	VPXT6R SST	EA	58	
93351	R1C	EA	32	93341	VPXT8R	PR	58	
93352	RICSUR	EA	32	93342	VPXT6SQ Square Adapter and Grille	PR	58	
93354 93355	R10SUB R12SUB	EA EA	34 34	93343	VPXT8SQ Square Adapter and Grille	PR	58	
92874	R10SUB ENC	EA	34	MARINER	c			
92875	R12SUB ENC	ĒA	34	MARINER				
93376	R10SUB ENC System	EA	34	93148	Mariner 54 WHT	PR	60	
93377	R12SUB ENC System	EA	34	93149	Mariner 54 BLK	PR	60	
CARINETS	SUBWOOFERS			93150	Mariner 56 WHT	PR	60	
				93151	Mariner 56 BLK	PR	60 60	
93356	i8	EA	36	93152 93153	Mariner 64 WHT Mariner 64 BLK	PR PR	60	
93357	i10	EΑ	36 36	93154	Mariner 64 BEK Mariner 66 WHT	PR PR	60	
93358 93359	i12 D8 BLK	EA EA	36 38	93155	Mariner 66 BLK	PR	60	
93374	D8 WHT	EA	38	93156	Mariner 86 WHT	PR	60	
93360	Wireless Transmitter	ĒA	36	93157	Mariner 86 BLK	PR	60	
				93158	Mariner 54 SST WHT	EΑ	60	
SOUNDBAI	R			93159	Mariner 54 SST BLK	EA	60	
93425	SB46-55	EA	40	93160	Mariner 64 SST WHT	EA	60	
93426	SB46-65	EA	40	93161	Mariner 64 SST BLK	EA	60	
93427	SB46-75	ĒA	40	ROCKS				
93428	SB46-85	EA	40					
93086	SB46M	EA	40	92743	RK63 Granite	PR	60	
93087	SB46L	EA	40	92744	RK63 Brown	PR	60	
				92745	RK83 Granite	PR	60	
OUTDOO	DR .			92746 92887	RK83 Brown RK10W Woofer Granite	PR EA	60 60	
SONANCE	LANDSCAPE SERIES			92888	RK10W Woofer Brown	EA	60	
93369	LS4T SAT	EA	48					
93370	LS6T SAT	EA	48	COMME	PCIAI			
93371	LS12T SUB	EA	48					
93372	LS15T SUB	EA	48	PROFESS	IONAL SERIES			
93373	HS12T SUB	EA	48	40196	OMNI-6T	EA	66	
				40130	PS-C43RT	PR	68	
SONANCE	LANDSCAPE SERIES 70V SYSTEMS			40131	PS-C63RT	PR	68	
93382	LS4T SAT/LS12T 8.1 System w/ DSP	EA	-	40132	PS-C83RT	PR	68	
93409	LS4T SAT/LS12T 8.2 System w/ DSP	EA	-	40133	PS-C83RWT PS-C43RTLP	EA	68	
93410	LS6T SAT/LS12T 6.1 System w/ DSP	EA	-	40181 40182	PS-C43RTLP PS-C63RTLP	PR PR	68 68	
93411	LS6T SAT/LS12T 8.2 System w/ DSP	EA	-	40182	PS-S43T BLK	PR PR	68	
93412	LS6T SAT/LS15T 8.1 System w/ DSP	EA	-	40142	PS-S43T WHT	PR	68	
SONANCE	I ANDSCADE SEDIES 9 OUM SYSTEMS			40148	PS-S53T BLK	PR	68	
SONANCE	LANDSCAPE SERIES 8 OHM SYSTEMS			40143	PS-S53T WHT	PR	68	
93383	LS6T SAT/LS12T 4.1 System w/ 2 DSP 2-750 MKII	EA	-	40149	PS-S63T BLK	PR	68	
93413	LS6T SAT/LS12T 4.1 System w/ 2 DSP 2-150 MKII	EA	-	40144	PS-S63T WHT	PR	68	
				40150 40145	PS-S83T BLK PS-S83T WHT	PR PR	68 68	
SONANCE	LANDSCAPE SERIES ACCESSORIES			40143	PS-S83WT BLK	EA	68	
93466	Ground Post 18"	EA	46	40146	PS-S83WT WHT	ĒĀ	68	
92924	Ground Stake 9"	EA	46	40138	PS-P43T BLK	PR	68	
92927	Tree Mount	EA	46	40134	PS-P43T WHT	PR	68	
92926	Surface Mount	EA	46	40139	PS-P63T BLK	PR	68	
	CARREN CERIES			40135	PS-P63T WHT	PR	68	
SONANCE	GARDEN SERIES			40140	PS-P83T BLK	PR	68	
93433	SGS 8.1 System + Amplifier	EA	52	40136 40141	PS-P83T WHT PS-P83WT BLK	PR EA	68 68	
93432	SGS 8.1 System	EA	52	40137	PS-P83WT WHT	EA	68	
93135	SR 2-125 Amplifier	EA	52	40127	IS4 C	EA	68	
93435	SGS SUB	EA	52	40192	PS-S10SUBT	ĒA	68	
93436	SGS SAT 4-Pack	EA	52	40194	PS-S10SUBT Mounting Bracket	EA	-	82

IPORT PRODUCT INDEX

iPORT

LAUNCH

SKU	MODEL
70158	LAUNCH BaseStation Black
70141	LAUNCH BaseStation Silver
70170	LAUNCH WallStation Black
70142	LAUNCH WallStation White
70304	LAUNCH AM.2 Case MIni Black
70305	LAUNCH AM.2 Case Mini White
70300	LAUNCH AP.5 Case 9.7 Black
70301	LAUNCH AP.5 Case 9.7 White
70390	LAUNCH Case 10.2 10.5 Black
70391	LAUNCH Case 10.2 10.5 White
LUXE	

UOM

EΑ EΑ

EΑ EA EA

EΑ

EΑ EΑ

EΑ

EΑ

EΑ EΑ EA EA

EΑ EA EA

EA EA

EΑ

EA EA

EΑ

EΑ EΑ EΑ

EΑ

PAGE 74

74 74

74 74

74 74

74

74

74 74

74 74 74

74

74

74 74

74

74 74

74

71000	LUXE BaseStation Black
71001	LUXE BaseStation Silver
71002	LUXE BaseStation White
71003	LUXE WallStation Black
71004	LUXE WallStation Silver
71005	LUXE WallStation White
71009	LUXE Case Mini 4 5 Black
71010	LUXE Case Mini 4 5 Silver
71011	LUXE Case Mini 4 5 White
71012	LUXE Case 9.7 Black
71013	LUXE Case 9.7 Silver
71014	LUXE Case 9.7 White
71015	LUXE Case 10.2 10.5 Black
71016	LUXE Case 10.2 10.5 Silver
71017	LUXE Case 10.2 10.5 White
71006	LUXE Wall Adapter Kit Black
71007	LUXE Wall Adapter Kit Silver
71008	LUXE Wall Adapter Kit White

SURFACE MOUNT BEZELS

70700	SM Mini 123 Black Bezel	EA	74
70701	SM Mini 123 Silver Bezel	EΑ	74
70702	SM Mini 123 White Bezel	EΑ	74
70722	SM Mini 4 5 Black Bezel	EΑ	74
70723	SM Mini 4 5 Silver Bezel	EA	74
70724	SM Mini 4 5 White Bezel	EΑ	74
70703	SM 9.7 Black Bezel	EΑ	74
70704	SM 9.7 Silver Bezel	EA	74
70705	SM 9.7 White Bezel	EA	74
70796	SM 10.5 Black Bezel	EA	74
70797	SM 10.5 Silver Bezel	EA	74
70798	SM 10.5 White Bezel	EA	74
70743	SM Pro 12.5 Black Bezel	EA	74
70744	SM Pro 12.5 Silver Bezel	EA	74
70745	SM Pro 12.5 White Bezel	EA	74
70718	PoE Splitter	EA	74
70719	PoE Injector Black	EΑ	74

SURFACE MOUNT W/ BUTTONS

XPRESS Audio Keypad White

XPRESS

70800

SKU 70764	MODEL	UOM FA	PAGE 74
70764	SMB Mini 4 5 Black 6B BZL + SPL SMB Mini 4 5 Silver 6B BZL + SPL	FA	74
70766	SMB Mini 4 5 White 6B BZL + SPL	FA	74
70758	SMB Mini 4 5 Black 10B BZL + SPL	EA	74
70759	SMB Mini 4 5 Silver 10B BZL + SPL	EA	74
70760	SMB Mini 4 5 White 10B BZL + SPL	EA	74
70767	SMB 9.7 Black 6B Bezel + SPL	EA	74
70768	SMB 9.7 Silver 6B Bezel + SPL	EΑ	74
70769	SMB 9.7 White 6B Bezel + SPL	EΑ	74
70761	SMB 9.7 Black 10B Bezel + SPL	EA	74
70762	SMB 9.7 Silver 10B Bezel + SPL	EA	74
70763	SMB 9.7 White 10B Bezel + SPL	EA	74
70778	SMB Pro 12.9 Black 6B BZL + SPL	EA	74
70779	SMB Pro 12.9 Silver 6B BZL + SPL	EA	74
70780	SMB Pro 12.9 White 6B BZL + SPL	EΑ	74
70781	SMB Pro 12.9 Black 10B BZL + SPL	EA	74
70782	SMB Pro 12.9 Silver 10B BZL + SPL	EA	74
70783	SMB Pro 12.9 White 10B BZL + SPL	EA	74

74

EΑ

SONANCE BEYOND SOUND

©2020 Sonance. All rights reserved. Sonance, IPORT and TRUFIG are registered trademarks.

Due to continuous product improvement, all features and specifications are subject to change without notice. For the latest Sonance product specification information visit our website: www.sonance.com

Sonance • 991 Calle Amanecer • San Clemente, CA 92673 USA 01.16.2020 | 338063